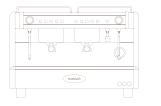
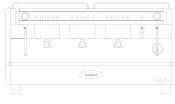
# Gala Range



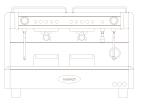
Gala 1 Gr



Gala 2 Gr



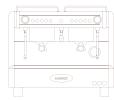
Gala 3 Gr



Gala 3 Gr Tall Cup

Gala 1 Gr Tall Cup





Gala 2 Gr Compact



# Features

## 1 GROUP

Dimensions mm / weight	H 511 x W 461 x D 514 / 43 kg
Water wand / Steam wand	1/1
Cups capacity	23 cups Ø 65
Boiler capacity	4 l
Boiler resistance	2.100 W
Power supply	220-240 V 1N 50/60 HZ
Water supply	3/8"F

## 2 GROUPS

Dimensions mm / weight	H 511 x W 725 x D 514 / 57 kg
Water wand / Steam wand	1/2
Cups capacity	43 cups Ø 65
Boiler capacity	11
Boiler resistance	3.200 W
Power supply	380-415 V 3N 50/60 HZ / 220-240 V 1N 50/60 HZ
Water supply	3/8"F

### 2 GROUPS COMPACT

Dimensions mm / weight	H511 x W590 x D 514 / 53 kg
Water wand / Steam wand	1 / 2
Cups capacity	35 cups Ø 65
Boiler capacity	5,5 l
Boiler resistance	2.600 W
Power supply	380-415 V 3N 50/60 HZ / 220-240 V 1N 50/60 HZ
Water supply	3/8"F

### 3 GROUPS

Dimensions mm / weight	H 511 x W 965 x D 514 / 77 kg
Water wand / Steam wand	1/2
Cups capacity	60 cups Ø 65
Boiler capacity	17,5 l
Boiler resistance	4.200 W
Power supply	380-415 V 3N 50/60 HZ / 220-240 V 1N 50/60 HZ
Water supply	3/8"F



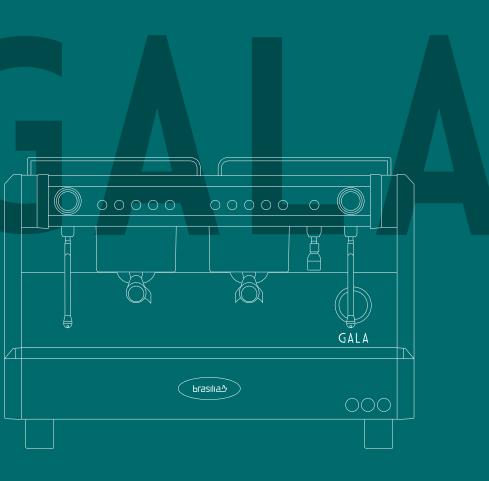
Brasilia is a trademark of Bianchi Industry Spa www.brasilia.coffee - info@bianchiindustry.com C.so Africa 2/3/9 - 24040 Loc. Zingonia, BG, Italia, T: +39 035 450 2111



0



ווונימנומוז מוח נבמוזוונימו ווומנומו לוגבנו מוב ווומנימוגב מוח ווומל הבאמלבר נימ



# Gala, the true aroma of simplicity.

Offering quality, technology and maximum convenience, the Gala range embodies the needs of professionals in the best possible way. The modern and elegant design adapts perfectly to the interior style of any environment and guarantees a work experience characterised by maximum ease of use, cleaning and maintenance.



# Gala, the utmost in reliability.

#### The range for all tastes

Whatever the need, there is a Gala ready to meet your requirements. With versions standard or Tall cup (with retractable cup supports) having 1, 2 or 3 groups and 2 groups standard compact, this range is able to meet the needs of a continuously evolving market in the best possible way.

### Perfect in any place

With stylish modern lines and in an elegant ice-white colour, Gala is the ideal machine for any place. The ergonomic design of the filter-holding grip guarantees optimal ease of use.

#### Customizable in an instant

The Gala range selections panel can be easily customized with images and messages to communicate the identity of whoever choses this simple, but stylish and characterful machine.









Ergonomic filter-holding grip

Stainless-steel steam wand with knob

Customizable upper

selections panel





Tactile effect membrane pushbuttons with LED indicators



New B16 unit with static

pre-brewing

Customizable colour of sides

needs.





#### Espresso of excellence

The new B16 Group with static prebrewing offers the guarantee of highquality espresso coffee. With affordable price and incredible taste, the Gala line knows how to meet the most important

#### Reliable over time

Thanks to the use of widely tested and approved technologies, the Gala range guarantees high performance even in the long term and always ensures maximum productivity.

#### Easy to clean

The flat surfaces guarantee easy, fast cleaning, while ordinary maintenance is made simple thanks to the easy removal of the outer shell and the arrangement of the components.

## Environmentally friendly

The choice of materials and compliance with RoHS and WEEE regulations guarantee full compliance with the highest standards in matters of recycling and environmental protection.

